FRANKLIN TEMPLETON INVESTMENTS

FRANKLIN HIGH YIELD TAX-FREE INCOME FUND

AS OF 12/31/13

TAX-FREE INCOME

FUND DESCRIPTION

The fund seeks to provide investors with a high current yield exempt from federal income taxes. Its secondary goal is capital appreciation to the extent possible and consistent with the fund's principal investment goal. The fund may invest in securities in any rating category.[1]

FUND DATA[2]

Total Net Assets-All Share Classes: $7.7 billion

Number of Holdings: 718

Inception: 3/18/86

Dividends: Monthly, on or near the last business day

Credit Quality[3]

AAA: 4.74%	B: 3.77%
AA: 18.01%	CCC: 0.03%
A: 34.76%	D: 0.09%
BBB: 22.75%	RF: 1.28%
BB: 6.47%	Not Rated: 8.10%

Average Weighted Maturity: 21.1 years

Average Duration[4]: 8.6 years

AMT Exposure: 6.60%

Symbol by Class:

A	C	Advisor
FRHIX	FHYIX	FHYVX

MAXIMUM SALES CHARGES

Class A: 4.25% initial sales charge

Class C: 1% contingent deferred sales charge (CDSC) in the first year only

TOTAL ANNUAL OPERATING EXPENSES

Class A: 0.65%; Class C: 1.20%

Performance data represents past performance, which does not guarantee future results. Current performance may differ from figures shown. The fund's investment return and principal value will change with market conditions, and you may have a gain or a loss when you sell your shares. Please call Franklin Templeton Investments at (800) DIAL BEN/342-5236 or visit franklintempleton.com for the most recent month-end performance.

NOT FDIC INSURED I MAY LOSE VALUE I NO BANK GUARANTEE

GROWTH OF A $10,000 INVESTMENT—CLASS A (Without Sales Charge)

March 18, 1986–December 31, 2013

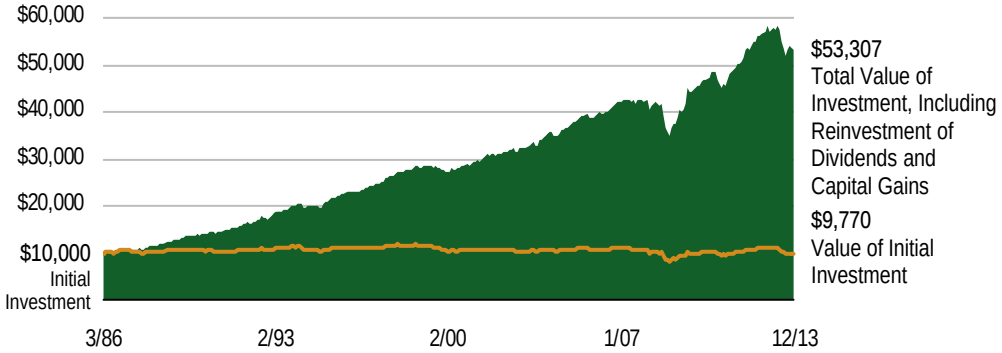

If the sales charge had been included, the return would have been lower.

AVERAGE ANNUAL TOTAL RETURNS *(As of December 31, 2013)*

With Maximum Sales Charges[5]

Class	Inception Date	1 Yr	5 Yrs	10 Yrs	Since Inception
A	3/18/86	-10.73%	7.93%	3.90%	6.04%
C	5/1/95	-8.13%	8.26%	3.78%	4.53%

Without Sales Charges

1 Yr	5 Yrs	10 Yrs	Since Inception
-6.73%	8.87%	4.35%	6.21%
-7.24%	8.26%	3.78%	4.53%

YIELDS *(As of December 31, 2013)*

Class	30-Day Standardized Yield[6]	Taxable Equivalent Yield[7]
A	4.46%	7.88%
C	4.12%	7.28%

KEEP MORE OF WHAT YOU EARN[8]

Based on a hypothetical one-year return for a $100,000 investment, you would have:

Earned $4,000 annually from a taxable investment yielding 4.00%, but paid taxes as shown below.

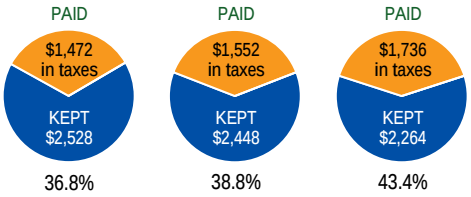

Combined Federal Income and Medicare Tax Rates[9]

Or, earned $3,750 that would have been yours to keep from a tax-free investment yielding 3.75%.[1]

Tax-Free Solution

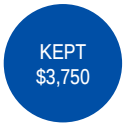

There is no guarantee that after-tax returns of municipal bonds will be greater than those of taxable investments.

1. Dividends are generally subject to state and local taxes, if any. For investors subject to the alternative minimum tax, a small portion of fund dividends may be taxable. Distributions of capital gains are generally taxable.

2. As of 12/31/13. Holdings are subject to change. For updated information, please call Franklin Templeton Investments at (800) DIAL BEN/342-5236 or visit franklintempleton.com.

3. Securities, except for those labeled Not Rated ("NR"), are assigned ratings by one or more Nationally Recognized Statistical Rating Organizations ("NRSRO"), such as Standard & Poor's, Moody's and Fitch. The ratings are an indication of an issuer's creditworthiness and typically range from AAA or Aaa (highest) to D (lowest). When ratings from multiple agencies are available, the highest is used. The Refunded ("RF") category consists of refunded bonds with an implied Aaa rating since they are secured by U.S. government securities. The Not Rated category consists of rateable securities that have not been rated by an NRSRO. Cash and equivalents (defined as bonds with stated maturities, or that can be redeemed at intervals, of seven days or less), as well as short-term bonds (defined as bonds maturing in more than seven days but less than one year) are excluded from this breakdown. This methodology differs from that used in Fund shareholder reports.

4. Calculated according to the modified duration formula. Duration is an indication of a fund's sensitivity to changes in interest rates. Please note, duration numbers will change as market conditions change; therefore duration should not solely be relied upon to indicate a municipal bond fund's potential volatility.

PORTFOLIO MANAGERS[10]

John Wiley
Since 1991; joined Franklin Templeton in 1989

Francisco Rivera
Since 2004; joined Franklin Templeton in 1994

Daniel Workman, CFA
Since 2009, joined Franklin Templeton in 2003

MANAGER'S PERSPECTIVE

"We strive to maximize monthly tax-free income and adhere to a disciplined investment strategy. The fund does not use leverage or invest in derivatives, which can increase volatility in municipal bond portfolios. With one of the largest research teams in the industry, our analysts conduct exhaustive research to identify higher-yielding issues that they believe to be of relatively good credit quality. This is especially important given the increased complexity of the high-yield market, where many issues are nonrated."

—John Wiley, Portfolio Manager

WHAT ARE THE RISKS?

All investments involve risks, including possible loss of principal. Because municipal bonds are sensitive to interest rate movements, the fund's yield and share price will fluctuate with market conditions. Bond prices generally move in the opposite direction of interest rates. Thus, as prices of bonds in the fund adjust to a rise in interest rates, the fund's share price may decline. Investments in lower-rated bonds include higher risk of default and loss of principal. Changes in the credit rating of a bond, or in the credit rating or financial strength of a bond's issuer, insurer or guarantor, may affect the bond's value. To the extent the fund has investments in particular states or U.S. territories, such as Puerto Rico, adverse economic and regulatory changes in such states or territories may cause the fund's share price to decline. The fund may invest a significant part of its assets in municipal securities that finance similar types of projects, such as utilities, hospitals, higher education and transportation. A change that affects one project would likely affect all similar projects, thereby increasing market risk.

Investors should carefully consider a fund's investment goals, risks, charges and expenses before investing. To obtain a summary prospectus and/or prospectus, which contains this and other information, talk to your financial advisor, call us at (800) DIAL BEN/342-5236 or visit franklintempleton.com. *Please carefully read a prospectus before you invest or send money.*

PORTFOLIO BREAKDOWN[11] *(As of December 31, 2013)*

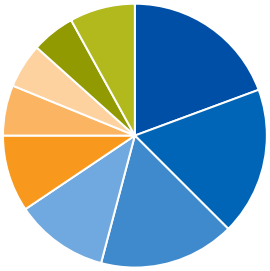

Utilities	19.59%
Transportation	18.40%
Hospital & Health Care	16.88%
General Obligation Bonds	11.71%
Tax Supported Debt	9.38%
Subject to Government Appropriation	6.37%
Refunded	5.53%
Corporate Backed	5.50%
Other	8.04%
Cash & Cash Equivalents	-1.39%

CALENDAR YEAR TOTAL RETURNS—CLASS A (Without Sales Charge)

2013	2012	2011	2010	2009	2008	2007	2006	2005	2004
-6.73%	11.08%	12.36%	2.81%	27.75%	-17.22%	-0.11%	7.45%	5.44%	6.88%

2003	2002	2001	2000	1999	1998	1997	1996	1995	1994
7.97%	5.15%	5.92%	5.77%	-3.13%	4.81%	10.60%	6.16%	16.29%	-2.59%

If the sales charge had been included, the returns would have been lower.

GAIN FROM OUR PERSPECTIVE®

Franklin Templeton's distinct multi-manager structure combines the specialized expertise of three world-class investment management groups—Franklin, Templeton and Mutual Series.

Specialized Expertise

Each of our portfolio management groups operates autonomously, relying on its own research and staying true to the unique investment disciplines that underlie its success.

- **Franklin.** Founded in 1947, Franklin is a recognized leader in fixed income investing and also brings expertise in growth- and value-style U.S. equity investing.
- **Templeton.** Founded in 1940, Templeton pioneered international investing and, in 1954, launched what has become the industry's oldest global fund. Today, with offices in over 25 countries, Templeton offers investors a truly global perspective.
- **Mutual Series.** Founded in 1949, Mutual Series is dedicated to a unique style of value investing, searching aggressively for opportunity among what it believes are undervalued stocks, as well as arbitrage situations and distressed securities.

5. Class A: On 5/1/94, these shares implemented a Rule 12b-1 plan, which affects subsequent performance. Class C: Prior to 1/1/04, these shares were offered with an initial sales charge; thus actual returns would have differed.

6. The 30-Day Standardized Yield reflects an estimated yield to maturity. It should be regarded as an estimate of the fund's rate of investment income, and it may not equal the fund's actual income distribution rate, which reflects the fund's past dividends paid to shareholders.

7. Assumes the maximum regular federal income tax rate and the Medicare tax in effect on December 2013.

8. Hypothetical yields are for illustrative purposes only. Assumes a fixed rate of return and the stated tax rates. Does not reflect fund performance. Fund dividends and share price will vary with market conditions.

9. The combined tax rates are based on the 33%, 35% and 39.6% regular federal income tax rates (left to right) and the 3.8% Medicare tax. They are based on published rates in effect on December 2013.

10. CFA® and Chartered Financial Analyst® are trademarks owned by CFA Institute.

11. Portfolio holdings are subject to change. Due to rounding, the sum of portfolio holdings may not equal 100%. From time to time, the Cash & Cash equivalents/Money Market Funds, as applicable, may reflect a negative position in cash as result of the time required to settle securities transactions, which temporarily affected cash and securities balances. Information is historical and may not reflect current or future portfolio characteristics. All portfolio holdings are subject to change.

FRANKLIN TEMPLETON INVESTMENTS

Franklin Templeton Distributors, Inc.
One Franklin Parkway
San Mateo, California 94403-1906
(800) DIAL BEN®/342-5236
franklintempleton.com

© 2014 Franklin Templeton Investments. All rights reserved.